RACE REPORT









SERIES OVERVIEW





SUCCESS CONTINUES

MotoAmerica has grown nonstop since acquiring AMA road racing rights in 2015.

Each year breaks records across competitors, classes, attendance, viewership, content distribution and exceptional social media – a success story seven years running.

The series stands at 9-10 annual events, each spanning a 3-day weekend. More than 120 riders compete in over 5 idyllic classes. MotoAmerica also leads with more TV programming than any motorcycle series broadcast in the USA.



REPORT OVERVIEW



RACE COVERAGE

Each event brings racing and behind-the-scenes content to over 20 different programs & platforms, delivering broader demos & reach.

METHODOLOGY

In general, these report metrics cover event weekend and week thereafter, September 10-12, 2021.

SNAPSHOT SUMMARY

Proceeded by Hurricane Ida's flooding and tornadoes, New Jersey parted the clouds for yet another great weekend of racing with increased attendance over the prior year.

Entries
Competition Classes
Attendance
Linear TV AA Households (USA)
Digital Video Views
Social Media Impressions
Social Media Engagement









International:

Fox Sports Australia Fox Sports Asia ESPN Latin America SuperSport S.A. Eurosport TV



YouTube

facebook

Instagram



TikTok

EVENT RACE CLASSES





Premier class showcasing the top riders in the nation aboard highly modified, production-based 1000cc motorcycles capable of 200+ mph. HONOS apparel is class sponsor. 20 Annual races.



Middleweight, high-focus and topical, Supersport features highly modified production-based 600cc motorcycles. 18 Annual races.



Open to manufacturers homologating under machines under 399cc. With age limits of 14-28, Junior Cup is a highfocus breeding ground for future stars. STG is class sponsor. 18 Annual races.



Alt feeder-class to Superbike, providing riders recognition on 1000cc motorcycles before moving to premier class, HONOS Superbike. 12 Annual races.



Addresses one of the most popular categories of motorcycles. Provides teams more freedom to modify engine and suspension components. 14 Annual races.

LINEAR TV VIEWERSHIP





MAV

DETAILS

SUMMARY

Total AA: 189,079 Households and 253,966 P2+ (USA) Total Programs: 9 Unique shows, over 16 USA total airings



Sources, Definitions

- Fox Sports reports via Nielsen, MAVTV reports via 605 Platform.
- AA HH = Average Audience Households
- P2+: All viewers in a household over 2 years old.
- MAVTV's AA P2+ is estimated since they only report AA HH.
- L: Live, P: Premier, R: Reair, D: Delay, Blue text: Forecasted.
- AA: Average Audience, avg number of viewers watching at any moment.

Date	Time	Network	Program	Туре	Mins	AA HH	AA P2+
09/11/21	3:00 PM	FS2	SUPERBIKE SAT	L	51	13,331	20,356
09/12/21	11:00 AM	FS1	SUPERBIKE SUN 1	L	60	39,262	51,781
09/12/21	3:00 PM	FS2	SUPERBIKE SUN 2	L	60	5,180	15,965
09/14/21	10:30 PM	FS2	REWIND	Р	60	2,903	3,396
09/15/21	5:00 AM	FS1	REWIND	R	60	3,294	3,703
HONOS Su	perbike Total				291	63,970	95,201
09/11/21	ТВА	MAVTV	SUPERSPORT SAT	L	60	14,000	18,060
09/11/21	ТВА	MAVTV	SUPERSPORT SAT	R	60	14,000	18,060
09/11/21	ТВА	MAVTV	SUPERSPORT SAT	R	60	14,000	18,060
09/12/21	ТВА	MAVTV	SUPERSPORT SUN	L	60	14,000	18,060
09/12/21	ТВА	MAVTV	SUPERSPORT SUN	R	60	14,000	18,060
09/12/21	ТВА	MAVTV	SUPERSPORT SUN	R	60	14,000	18,060
TBA		MAVTV	SUPERSPORT SUN	R	60	7,000	9,030
TBA		MAVTV	SUPERSPORT SUN	R	60	7,000	9,030
Supersport	t Total				480	98,000	126,420
09/14/21	11:30 PM	FS2	JUNIOR CUP SAT	Р	30	5,482	7,545
09/14/21	12:00 AM	FS2	JUNIOR CUP SUN	Р	30	1,441	2,211
09/15/21	12:00 PM	FS2	JUNIOR CUP SAT	R	30	1,856	1,811
09/15/21	12:30 PM	FS2	JUNIOR CUP SUN	R	30	4,330	4,778
STG Junior	Cup Total				120	13,109	16,345
TBD	TBD	FS2	INSIDE MA EP 8	Р	60	7,000	8,000
TBD	TBD	FS2	INSIDE MA EP 8	R	60	7,000	8,000
Inside Mot	oAmerica Total				120	14,000	16,000
Multiple	Eurosport TV		SUPERBIKE	Р		TBA	ТВА
Multiple	Fox Sports Au	stralia	SUPERBIKE	Р		6,977	9,000
Multiple	Fox Sports Asi	а	SUPERBIKE	Р		43,411	56,000
Multiple	SuperSport S.	Africa	SUPERBIKE	Р		TBA	TBA
Internation	nal Total					50,388	65,000
TOTAL USA						189,079	253,966
TOTAL GLO	BAL		and an and and		S. Same	239,467	318,966

DIGITAL VIEWERSHIP

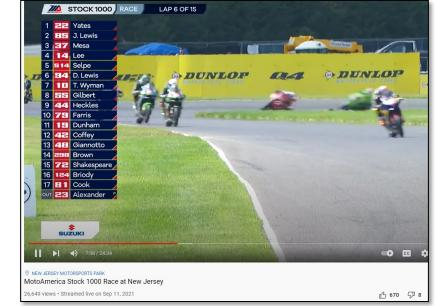
SUMMARY

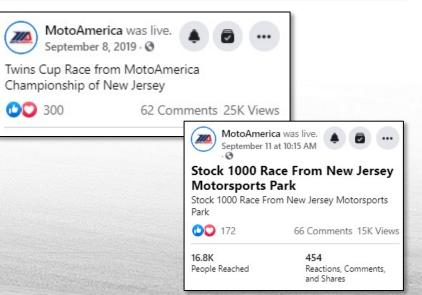
Race & Highlight Total Views:

53,487	MotoAmerica Live & SVOD	(5,861 hours)
251,395	YouTube	(14,233 hours)
1,163,087	Facebook	(154,539 hours)
327,362	Instagram	
29,384	Twitter	
163,179	TikTok	
1,987,894	Total Views	

Notes

Watching MotoAmerica Live+ on the app, PC or Connected TV is similar to Linear TV. However, since Live+ metrics are delivered as Views, not Households, it is categorized with other platforms measured in Views.







SOCIAL MEDIA





Douglas A. Jones Photos What a great battle!! Image: A formation of the second sec







MotoAmerica ♥ · Following September 11 at 5:30 PM · @

•••

The final lap of Supersport race two at New Jersey Motorsports Park - NJMP was a back-and-forth battle between Sean Dylan Kelly and Richie Escalante, which culminated in a photo finish at the checkered flag as Kelly just barely nipped Escalante for his 11th win of the season.



SUMMARY

Posts352Impressions6,702,393Engagement362,818Video Views1,683,012Shares/Comments8,494

DETAILS

	Facebook	<u>Instagram</u>	<u>Twitter</u>	<u>TikTok</u>
Posts	114	69	161	8
Impressions	4,152,533	2,056,525	330,156	163,179
Engagement	222,141	111,432	15,500	13,745
Video Views	1,163,087	327,362	29,384	163,179
Comments , Shares	5,912	892	695	995

NOTES

- All metrics shown are organic, non-paid.
- Four different platforms serve content uniquely, delivering greater content Reach and Diversity.
- Sharing, commenting and friend-tagging confirms that viewers find such value in MotoAmerica content they broadcast it themselves.

ATTENDANCE



SUMMARY

18,431 Three-Day Total, 20% Increase over 2020.



DETAILS

2021 Dates	<u>2021 Events</u>	<u>2019</u>	<u>2020</u>	<u>2021</u>	Increase Over Prior
Apr 30-May 2	Michelin Raceway Road Atlanta	15,861	16,177	20,919	29%
May 21-23	Virginia Int'l Raceway	13,524	no race	16,375	21%
Jun 11-13	Road America	25,800	27,401	35,111	28%
Jun 25-27	The Ridge Motorsports Park	no fans	no fans	11,133	
Jul 9-11	WeatherTech Laguna Seca*	67,685	no fans	33,316	-51%
Jul 30-Aug 1	Brainerd International Raceway	no race	no race	13,456	
Aug 13-15	Pittsburgh Int'l Race Complex	15,974	16,081	18,303	14%
Sep 10-12	New Jersey Motorsports Park	15,069	15,381	18,431	20%
Sep 17-19	Barber Motorsports Park	16,321	16,379	TBD	

MARKETING



REGIONAL PRE-EVENT

Regional multimedia campaign including Local TV, Social Media, Digital Ads, Digital Video, Digital Radio, OOH/Billboards, Dealership Banners/Postcards, PR and more. Multiple creatives designed to reach endemic fans, families, camping, etc.



Get your tickets for MotoAmerica Superbikes at New Jersey! Allweekend racing across 5 classes including 190 MPH superbikes and more. Enjoy great camping plus Kids Zone with free carnival games. Sep 10 - Sep 12 at New Jersey Motorsports Park.





Tonight, tune in for the latest episode of Inside MotoAmerica: Pressure To Rise. Then, get ready for a weekend chock-full of MotoAmerica racing coverage from New Jersey Motorsports Park – NJMP featuring three HONOS Superbike races all broadcast live, plus Supersport, Stock 1000, and Twins Cup.







NATIONAL PRE-EVENT

Nationwide digital campaign for series awareness and tune-in details. Digital Ads, Social Media and YouTube delivered week prior.

EARNED MEDIA, PR

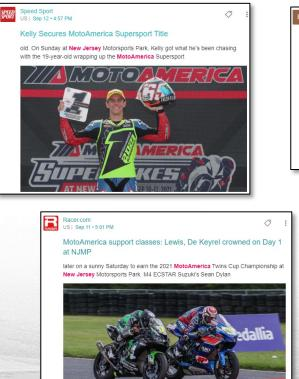
9/10-12, 2021



SUMMARY

70+ National News Articles/Posts

600+ Non-MotoAmerica Tweets, Blog & Forum mentions





0



RoadracingWorld.com

US | Sep 10 • 1:23 PM



EVENT VIEWER DEMOS



Fox Sports Broadcasts

<u>AGE</u>	<u>%</u>	
2-18	4%	
18-34	7%	
35-49	16%	SPO
50-64	44%	
65-99	31%	
Male: 71%	6, Female: 29%	

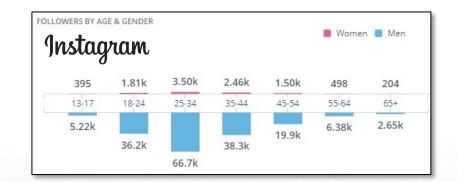
MotoAmerica Live+ Broadcasts

<u>AGE</u>	<u>%</u>	
18-24	10%	
25-34	23%	
35-44	18%	MOTOAMERICA
45-54	21%	LIVE +
55-64	19%	
65+	10%	
Male: 82%, Fe	emale: 18%	

MotoAmerica YouTube Videos

<u>AGE</u>	<u>%</u>	
13-17	3%	
18-24	14%	
25-34	27%	VouTube
35-44	21%	Y oulube
45-54	17%	
55-64	13%	
65+	6%	
Male: 88%, Fe	emale: 12%	and the second second

					Women 📒	Men
acek	ook					
6.40k	31.4k	50.1k	25.5k	14.0k	8.57k	5.54k
13-17	18-24	25-34	35-44	45-54	55-64	65+
60.9k				233k	122k	59.4k
	400k		430k			
		715k				



acada	Jeff Nasi	MotoAmerica
	SVP	18004 Sky Park Cir. STE 110
1200	(310) 993-9190 M	Irvine, CA 92614
	jnasi@motoamerica.com	www.motoamerica.com